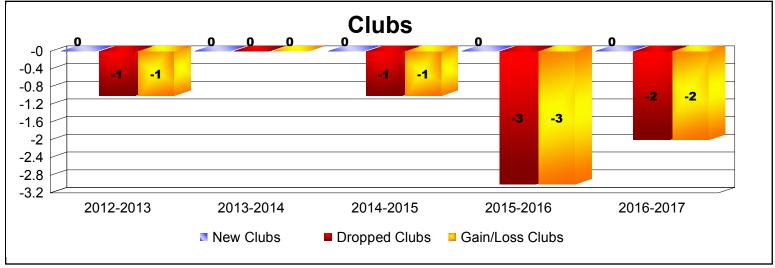
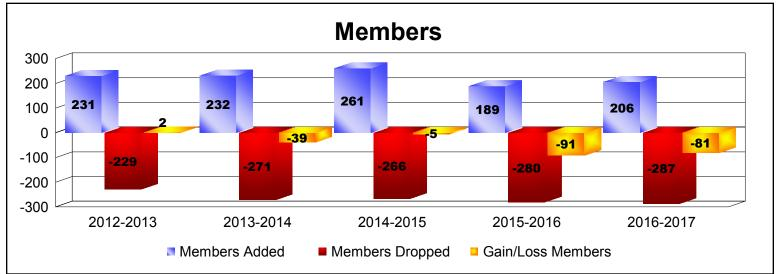
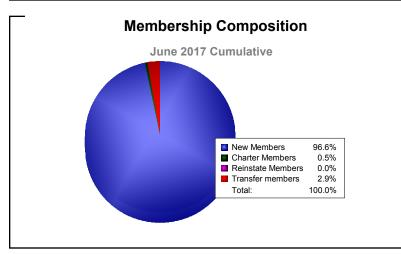
District 106 B

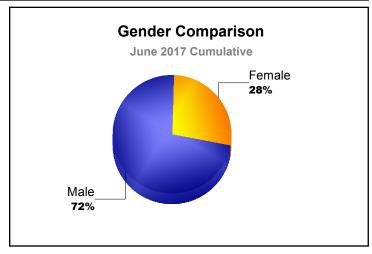
As of June 2017 Cumulative

Year	New Clubs	Dropped Clubs	Gain/ Loss Clubs	New Members	Charter Members	Reinstate Members	Transfer Members	Total Member Added	Total Members Dropped	Gain/ Loss Members
2012-2013	0	-1	-1	219	1	4	7	231	-229	2
2013-2014	0	0	0	226	2	1	3	232	-271	-39
2014-2015	0	-1	-1	222	9	5	25	261	-266	-5
2015-2016	0	-3	-3	181	2	1	5	189	-280	-91
2016-2017	0	-2	-2	199	1	0	6	206	-287	-81
Average	0	-1	-1	209	3	2	9	224	-267	-43









MBR0065 Page 1 of 1 7/21/2017 12:49:26PM